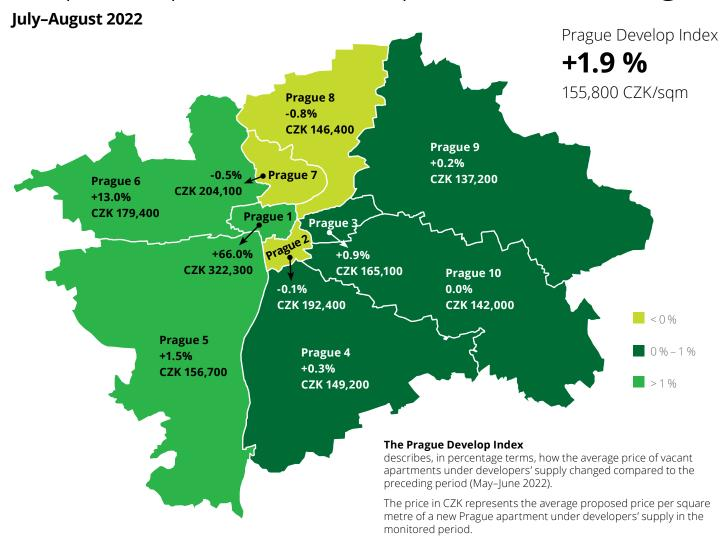
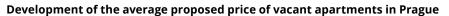
# **Deloitte.**



## **Deloitte Develop Index**

Proposed prices of new apartments in Prague







Proposed price of vacant units

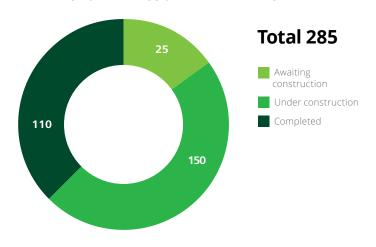
Average proposed price of vacant units on the market for the entire 2014 = 100%

#### Supply structure by availability at the end of the period

	Number of apartments	Sum of proposed prices (CZK million)
1+	1,304	7,215
2+	2,061	16,791
3+	1,086	13,557
4+	416	7,439
5+	56	1,763
6+	3	94

4,926

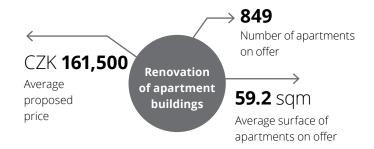
#### Status of projects in supply at the end of the period



#### Structure of apartments on offer in Prague per type of project

46,860





#### New development projects put on the market during the period:

15 Number

of projects

**Total** 

362

Number of apartments

4,324

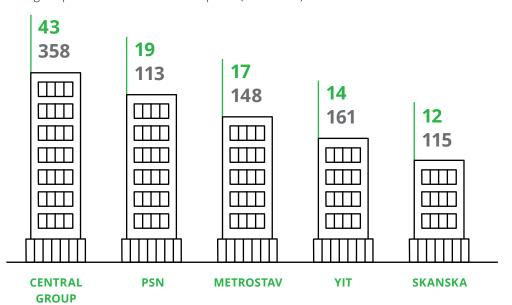
Sum of proposed prices (CZK million)

177,000

Average price (CZK/sqm)

### Top 5 developers according to units disposals from the price lists\*

during the period and the sum of offer prices (CZK million):



288
Units disposals from the price lists

83
Returned to supply

\* Units indicated in the price lists of individual projects as "sold".

All prices are stated including VAT.