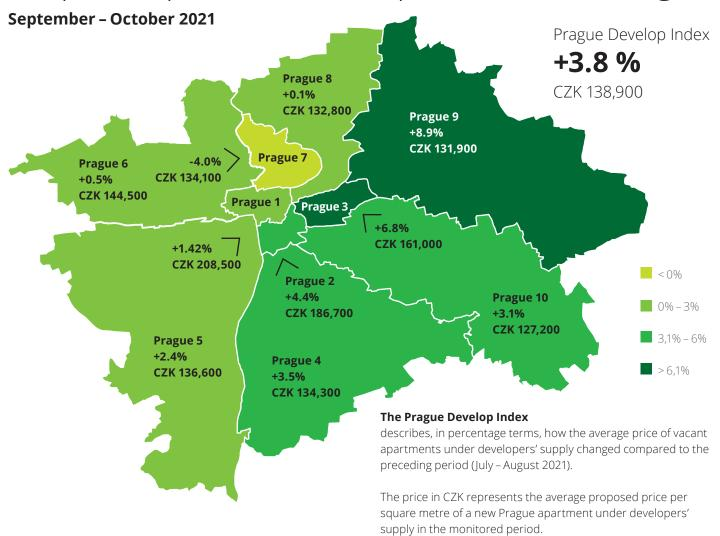
# Deloitte.



## **Deloitte Develop Index**

Proposed prices of new apartments in Prague



#### Development of the average proposed price of vacant apartments in Prague



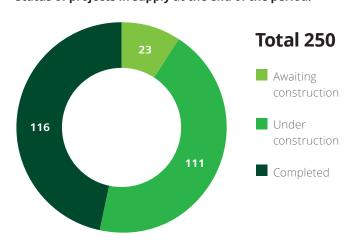
Proposed price of vacant units

Average proposed price of vacant units on the market for the entire 2014 = 100 %

#### Supply structure by availability at the end of the period:


|       | Number of apartments | Sum of proposed prices (CZK million) |
|-------|----------------------|--------------------------------------|
| 1+    | 765                  | 3,995                                |
| 2+    | 1,193                | 8,767                                |
| 3+    | 742                  | 8,239                                |
| 4+    | 285                  | 4,344                                |
| 5+    | 43                   | 1,019                                |
| 6+    | 5                    | 215                                  |
| Total | 3,033                | 26,579                               |

### Status of projects in supply at the end of the period:



#### Structure of apartments on offer in Prague per type of project





#### New development projects put on the market during the period:

Number

of projects

Number of apartments 6,798

Sum of proposed prices (CZK million)

139,600

Average price (CZK/sqm)

