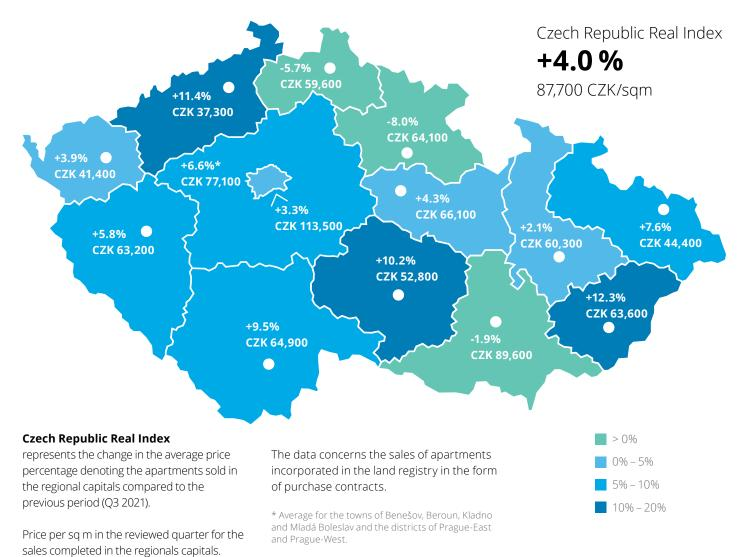
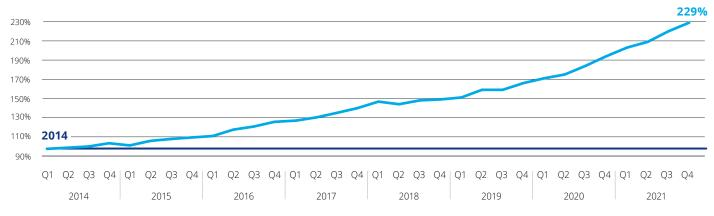
# **Deloitte.**

## Deloitte Real Index Q4 2021

Actual prices of apartments sold in the CR



## Development of the actual apartment sales prices index in Prague and regional capitals



Realised sales price

Average realised sales price for the whole of 2014 = 100% All the prices include VAT

## Average price, aggregate transaction volume and the number of sales in the reviewed period Q4 2021 per segment in Prague and regional capitals



Development projects 96,600 CZK/sqm CZK 19.5 mld. 3,024 sales (of which 1,991 first sales)



**Cihlové domy 88,800 CZK/sqm** CZK 10.4 mld. 1,872 sales

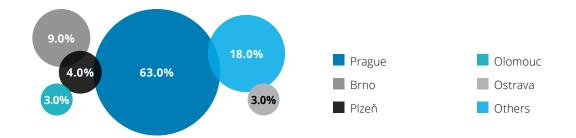


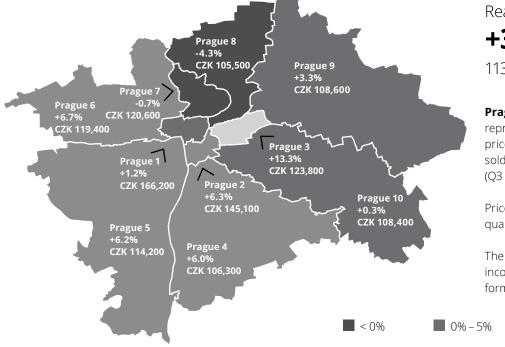
**Panelové domy 75,900 CZK/sqm** CZK 10.2 mld. 2,454 sales

first sales 88,900 CZK/sqm re-sales 111,550 CZK/sqm anartments marked as sold by d

apartments marked as sold by developers 120,300 CZK/sqm

### Structure of the apartment sales volume in Q4 2021





Real Index Praha +3.4% 113,500 CZK/sqm

#### **Prague Real Index**

represents the change in the average price percentage denoting the apartments sold compared to the previous period (Q3 2021).

Price per sq m in the reviewed quarter for the sales completed.

5% - 10%

The data concerns the sales of apartments incorporated in the land registry in the form of purchase contracts..

Average price, aggregate transaction volume and the number of sales in the reviewed period Q4 2021 per segment in Prague



Development projects 114,800 CZK/sqm CZK 13.8 mld. 1,744 sales (of which 1,117 first sales)



**Brick houses 119,800 CZK/sqm** CZK 6.5 mld. 850 sales



Prefab. apartment buildings 103,500 CZK/sqm CZK 4.9 mld. 872 sales

> 10%

first sales 107,000 CZK/sqm re-sales 128,600 CZK/sqm apartments marked as sold by developers 140,900 CZK/sqm