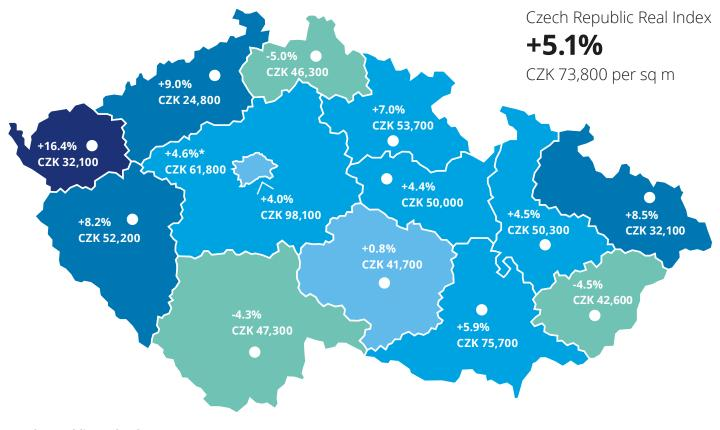
Deloitte.

Deloitte Real Index Q4 2020

Actual prices of apartments sold in the CR



Czech Republic Real Index

represents the change in the average price percentage denoting the apartments sold in the regional capitals compared to the previous period (Q3 2020).

Price per sq m in the reviewed quarter for the sales completed in the regionals capitals.

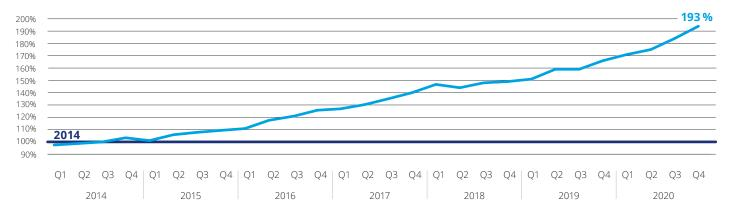
The data concerns the sales of apartments incorporated in the land registry in the form of purchase contracts.

* Average for the towns of Benešov, Beroun, Kladno and Mladá Boleslav and the districts of Prague-East and Prague-West.





Development of the actual apartment sales prices index in Prague and regional capitals



Realised sales price

Average price, aggregate transaction volume and the number of sales in the reviewed period Q4 2020 per segment in Prague and regional capitals



Development projects CZK 86,700 per sq m

CZK 17.9 billion 3,219 sales (of which 2,223 first sales)



Brick houses CZK 70,700 per sq m CZK 8.5 billion 1,896 sales



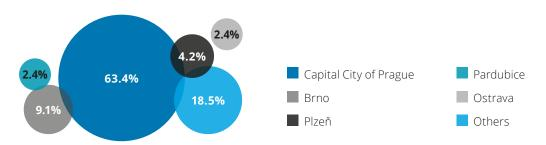
Prefab. apartment buildings

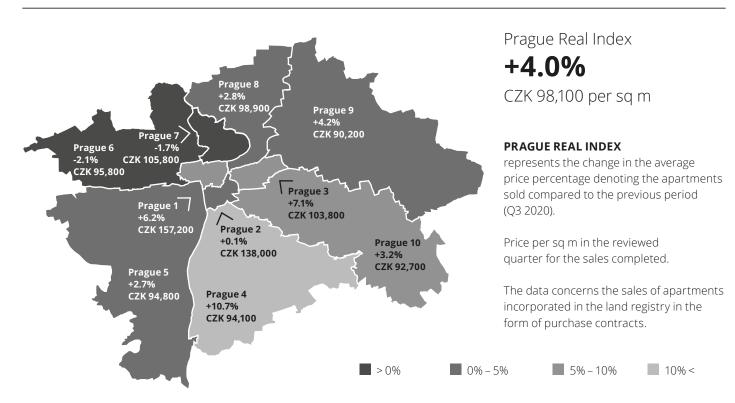
CZK 58,400 per sq m CZK 7.6 billion

2,342 sales

first sales CZK 84,000 per sq m re-sales CZK 92,700 per sq m apartments marked as sold by developers CZK 93,000 per sq m

Structure of the apartment sales volume in Q4 2020





Average price, aggregate transaction volume and the number of sales in the reviewed period Q4 2020 per segment in Prague



Development projects CZK 101,300 per sq m

CZK 12.9 billion 1,982 sales (of which 1,359 first sales)



Brick houses CZK 102,800 per sq m CZK 5.2 billion

CZK 5.2 billior 773 sales



Prefab. apartment buildings CZK 83,300 per sq m

CZK 3.5 billion 756 sales

first sales CZK 100,000 per sq m re-sales CZK 104,100 per sq m apartments marked as sold by developers CZK 108,700 per sq m