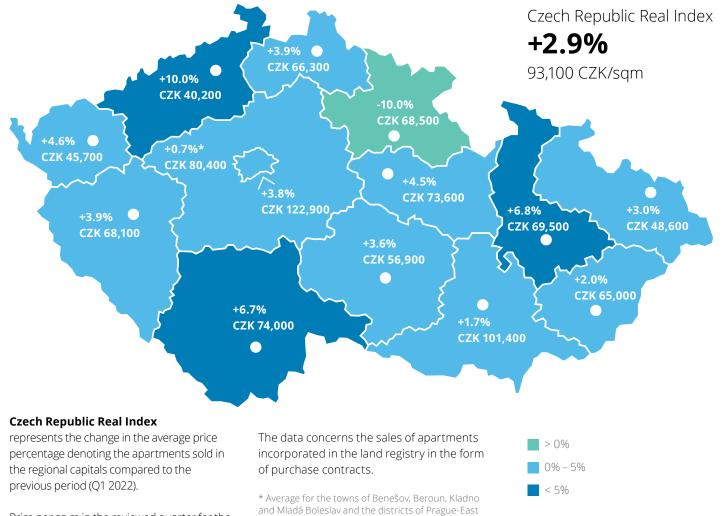
Deloitte.



Deloitte Real Index Q2 2022

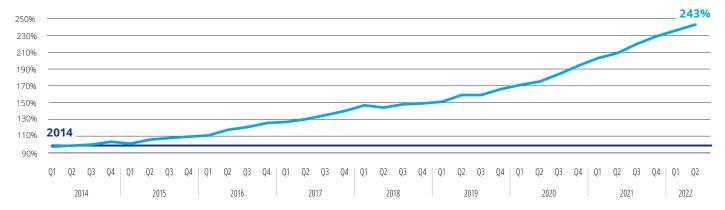
Actual prices of apartments sold in the CR



Price per sq m in the reviewed quarter for the

sales completed in the regionals capitals.

Development of the actual apartment sales prices index in Prague and regional capitals



Realised sales price

and Prague-West.

Average realised sales price for the whole of 2014 = 100% All the prices include VAT

Average price, aggregate transaction volume and the number of sales in the reviewed period Q2 2022 per segment in Prague and regional capitals



Development projects 103,000 CZK/sqm

CZK 16.1 billion sales 2,387 (of which 1,524 first sales)



Brick houses 94,500 CZK/sqm CZK 8.2 billion sales 1,412

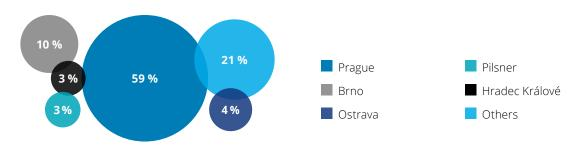


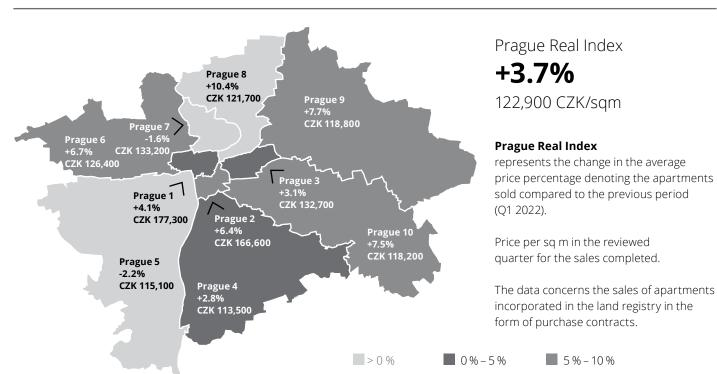
Prefab. apartment buildings

79,600 CZK/sqm CZK 8.6 billion sales 1,959

first sales 91,700 CZK/sqm re-sales 123,100 CZK/sqm apartments marked as sold by developers 131,800 CZK/sqm

Structure of the apartment sales volume in Q2 2022





Average price, aggregate transaction volume and the number of sales in the reviewed period Q2 2022 per segment in Prague



Development projects 126,400 CZK/sqm

CZK 10.5 billion 1,243 sales (of which 707 first sales)



Brick houses 128,800 CZK/sqm C7K 4 8 billion

CZK 4.8 billion 591 sales



Prefab. apartment buildings 108,900 CZK/sqm CZK 3.9 billion 647 sales

first sales 117,500 CZK/sqm re-sales 138,300 CZK/sqm apartments marked as sold by developers 143,800 CZK/sqm